



SINGLE WINDOW SIGHT GLASS SW 12

DESCRIPTION

For monitoring the right operation of a steam trap to avoid leakage of live steam and consequently big energy losses, a sight glass is recommended to be installed downstream of the steam trap.

Single window SW sight glass, has been designed for this particular application.

Connections are female screwed.

	Condensate pipes downstream steam traps.		
AVAILABLE MODELS:	SW 12 - 5 mm thick glass		
SIZES:	DN ½", 3/4" and DN 1"		

- CONNECTIONS: Female screwed ISO 7/1Rp(BS21).
- INSTALLATION: Horizontal or vertical installation. See IMI, installation and maintenance instructions.

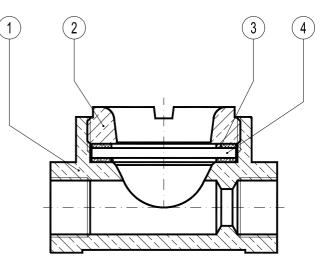
PMO – Max.operating pressure	12	bar
TMO – Max.operating temperature	150	°C
How to order: i.e. SW12 DN 1/2" BSP.		

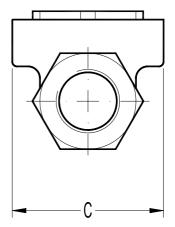
DIMENSIONS (mm)						
SIZE DN	A	В	с	D	WGT. Kgs	
1/2"	80	16	62	52	0,6	
3/4"	88	19	62	57	0,9	
1"	88	23	62	60	0,85	

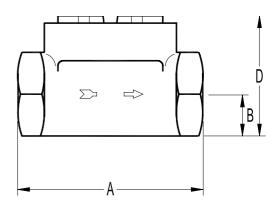
MATERIALS					
POS.Nr.	DESIGNATION	MATERIAL			
1	Body	Brass EN12165 / CuZn39Pb2			
2	Glass nut	Brass EN12165 / CuZn39Pb2			
3	* Gasket	St.Steel / Graphite			
4	* Window glass	Borosilicate			

*Available spare parts.









We reserve the right to change the design and material of this product without notice.